

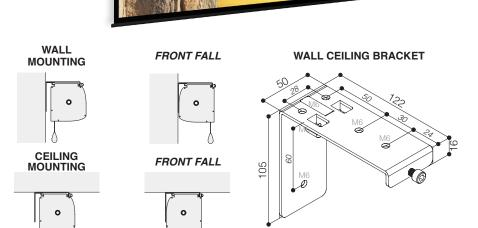
## **MAJOR** HOME CINEMA

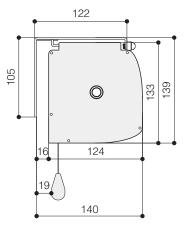
from 350 cm, to 450 cm, wide



False ceiling trim kit (optional - for details see p. 48)

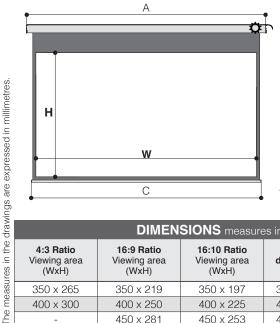
## **HOUSING DIMENSIONS**





The MAJOR HOME CINEMA is an electric screen dedicated to the Home Theatre market with high quality features. It has a 30 cm. black drop on the top of the projection surface and black side borders that let perceive a brighter and sharper image.

Available in 4:3, 16:9 and 16:10 ratios or bespoke sizes.



n.4 Wall/Ceiling brackets

INCLUDED



**TECHNICAL SPECIFICATIONS** 

- Silent motor system provides a smooth and quiet operation
Power: 10 Nm Rpm 26

· Speed: 17 rpm · Power supply:

230V / 50 Hz · Consumption: 156 W

· Certification: **IMQ** 

- Totally manufactured from aluminium

Housing dimensions: 124x133 mm. (DxH)
Housing painted with white epoxy powders (RAL 9010)
Power cable located at the **right** side of the screen housing seen from the front

- Flame-retardant projection surfaces - classification M1, M2 and B1

- Black side borders of 5 cm., black bottom border of 5 cm., black top drop of 30 cm. and black dowel bar: height 35 mm. depth 20 mm.

> Kit RF Remote control with external Low voltage Interface switch 12 volt contact OPTIONAL pag 62-63

	DIMENSIONS measures in cm				
4:3 Ratio Viewing area (WxH)	16:9 Ratio Viewing area (WxH)	16:10 Ratio Viewing area (WxH)	Overall dimensions A - C	Approx. net weight (Kg)	
350 x 265	350 x 219	350 x 197	371 - 364	32	
400 x 300	400 x 250	400 x 225	421 - 414	38	
-	450 x 281	450 x 253	471 - 464	42	

PROJE	PROJECTION CLOTHS				
Front projection surfaces	Gain		Gain		
Matte White	1.2	Lumi Grey Microperforated	0.8		
Lumi Grey	0.8	Ultra HD*	1.2		
Microperforated	1.1	Bright Contrast 3D 0.8*	0.8		

Warranty: 5 years on the motor - 24 months on the other components

Faster and quiet moto (optional)