






COMPACT TENSIONED is a motorized screen that incorporates a tab guide cable system which maintains tension on the cloth in order to get the screen surface perfectly flat.

This product has been specifically studied for the pipe of the Llama Thanks market so it is the right.

niche of the Home Theatre market, so it is the right solution for the most demanding requests.

It is professionally masked with black curved side borders and a black top border of 30 cm.

Available in 4:3, 16:9 and 16:10 formats or bespoke sizes.







INCLUDED

Kit RF Remote control with external receiver



Interface switch 12 volt





Faster and quiet motor

OPTIONAL pag 62-63



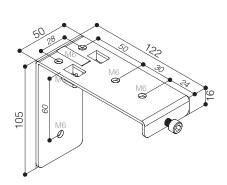
0



DROP OF PROJECTON CLOTH STANDARD

FRONT DROP OF PROJECTON CLOTH (optional)

WALL-CEILING BRACKET



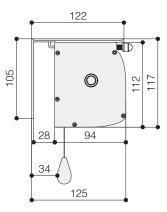
Α

W

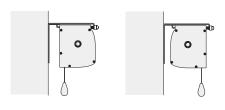
С

Н

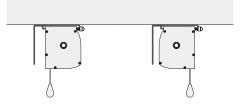
HOUSING DIMENSIONS



WALL MOUNTING



CEILING MOUNTING



TECHNICAL SPECIFICATIONS

- Silent motor system provides a smooth and quiet operation

Power: 6 Nm
Speed: 17 rpm
Power supply: 230V / 50 Hz
Consumption: 137 W
Certification: IMQ

- Totally manufactured from aluminium
- Smart design and easy to install
- Housing dimensions: 94x112 mm. (DxH)
- Housing painted with white epoxy powders (RAL 9010)
- Two universal mounting brackets either for ceiling or for wall included
- On/off switcher included
- Power cable located at the **right** side of the screen housing seen from the front
- Flame-retardant projection surfaces classification M1, M2 and B1
- Side black borders of 5 cm. (in the narrowest point), black bottom border of 5 cm., black top drop of 30 cm. and black dowel bar: height 35 mm. depth 20 mm.
- Hour-shape glass tensioning system to provide perfect flatness
- Screen housing available in different colours (optional)

- Screen nousing a						
DIMENSIONS measures in cm						
4:3 Ratio Viewing area (WxH)	16:9 Ratio Viewing area (WxH)	16:10 Ratio Viewing area (WxH)	Overall dimensions A - C	Approx. net weight (Kg)		
160 x 120	160 x 90	160 x 100	198 - 194	15		
180 x 135	180 x 101	180 x 112	218 - 214	17		
200 x 150	200 x 112	200 x 125	238 - 234	19		
220 x 165	220 x 124	220 x 137	258 - 254	20		
250 x 190	250 x 140	250 x 156	288 - 284	22		

PROJECTION CLOTHS					
Front projection surfaces	Gain	Rear projection surfaces **no black borders**	Gain		
Matte White	1.2	Rear Plus	1.1		
Lumi Grey	0.8	Front Rear	0.9		
Microperforated	1.1				
Lumi Grey Microperforated	0.8				
Cinesound*	0.7				
Bright Contrast 3D 0.8*	0.8				
Ultra HD*	1.2				

*Limited in height

Warranty: 5 years on the motor - 24 months on the other components



The measures in the drawings are expressed in millimetres.

